
Change Okta Password

Your password expires every 120 days. When you receive notification to change your password, use these instructions before your current password expires.

Sign In Username Password Remember me Sign In

Need help signing in?

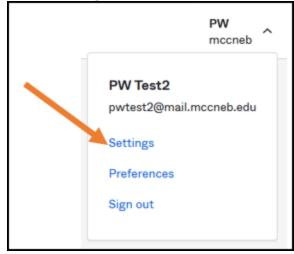
2. You will land on your Okta Dashboard.



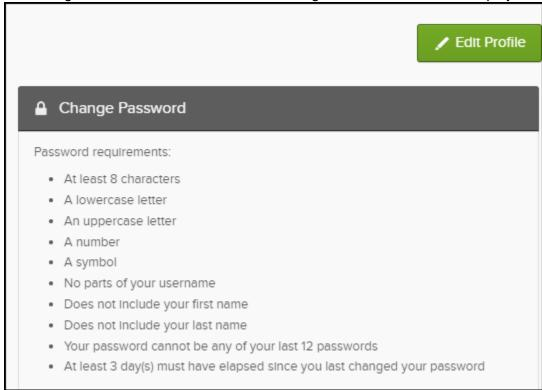
3. Locate your name on the top right corner and click the down arrow.



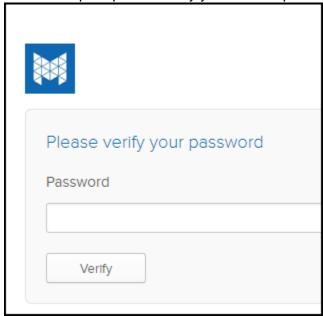
4. Select **Settings** from the drop-down menu.



5. Click the green **Edit Profile** button so the Change Password boxes will display.



6. You will be prompted to verify your *current* password.



7. You may also be prompted for your multi factor authentication (MFA).

8. You will then see the boxes to change your password.

Password requirements: At least 8 characters A lowercase letter An uppercase letter A number A symbol No parts of your username Does not include your first nate	me
 Your password cannot be any of your last 12 passwords At least 3 day(s) must have elapsed since you last changed your password 	
Current password New password Confirm new password	
	Change Password